REV	DESCRIPTION	DATE	APPROVAL
A	ER 1799	12/19/00	AJC

NOTES:

1. ALL DIMENSIONS ARE IN MM [IN].

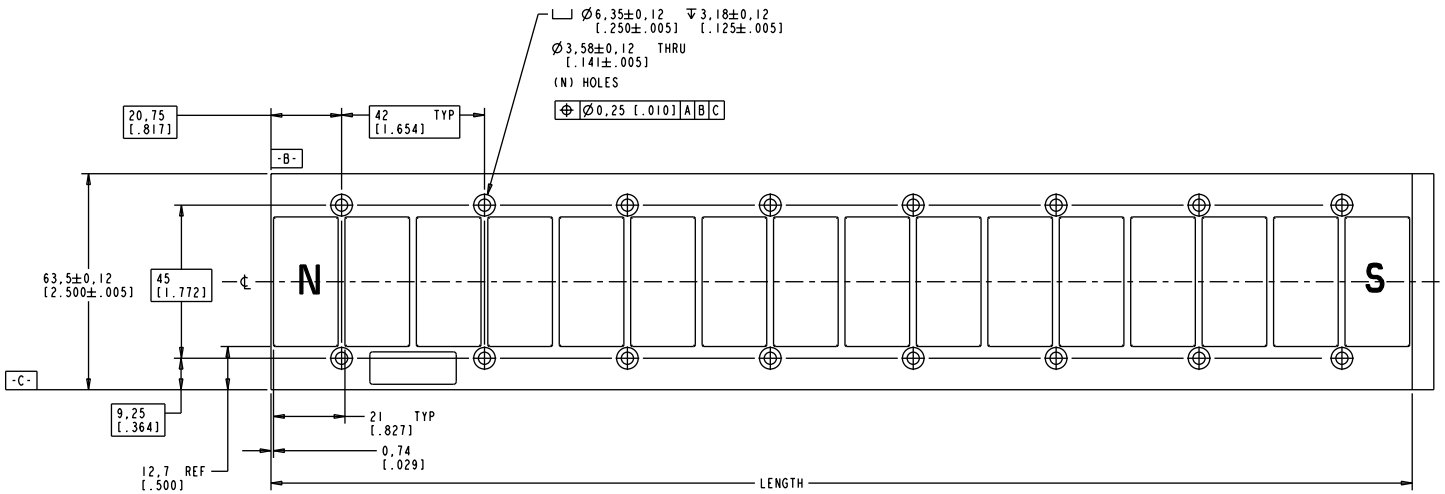

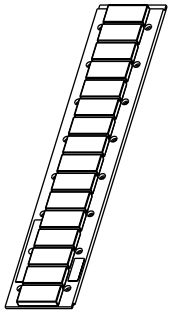

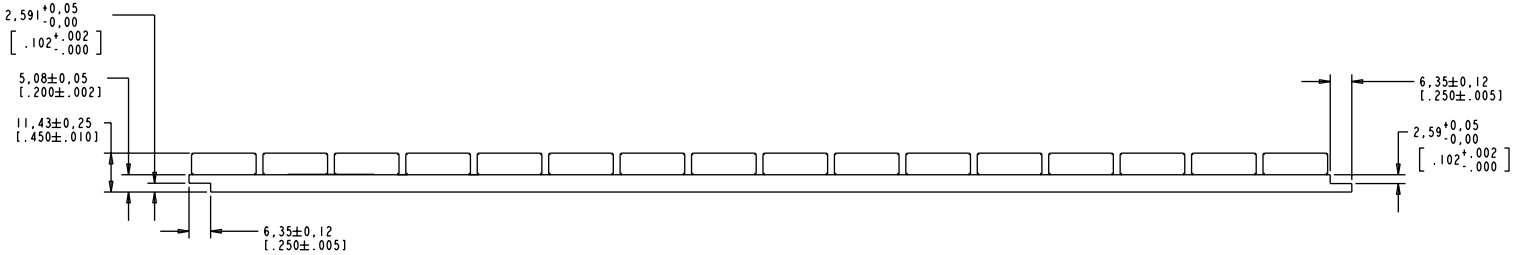

PART NO	LENGTH	(N) HOLES
LB063042	42 [1.654]	2
LB063084	84 [3.307]	4
LB063210	210 [8.268]	10
LB063336	336 [13.228]	16
LB063462	462 [18.189]	22
LB063588	588 [23.150]	28

UNLESS OTHERWISE SPECIFIED
.X ± 0.03 ANGLES ±1°
.XX ± 0.01 RMS FINISH
.XXX ± 0.005 63√
DEBURR AND BREAK ALL SHARP EDGES
MATERIAL:
FINISH:

APPROVALS	DATE
DRAWN JMC	3/30/99
CHECKED	
ENGR	
QC	

Parker Compumotor

DIM DWG, MAGNET RAIL
SIZE 063XX, LB
BRUSHLESS SERVO MOTOR

SCALE 1.50:1 | D | DRAWING NO. 88-018525-01

DO NOT SCALE DRAWING | SHEET 1 OF 1

TYPE: ASSEM MODEL: LM_MAG_RAIL_DIMS DWG: LB63_MAG_BAR_DIM.DWG